

PPI Briefing Note Number 100

Page 1

Note, it is worth reflecting on how much change there has been since to use and interpret. it's inception in 2001, and also to look forward to the possible future of retirement policy.

Short history of the PPI

Pension Provision Group (PPG) chaired by Tom Ross OBE. In 1997 Harriet Harman, the then Secretary State, gave the PPG responsibility to assess the likely trends in pension provision. The group found that the issues at stake in retirement provision are often poorly understood outside the circles of experts most closely involved.

The PPG also found that the improved As the Pensions Policy Institute information that is needed for understanding reaches its landmark 100th Briefing thorough policy analysis is often provision issues. scattered, inconsistent and difficult

Political decision-making inevitably influenced by shortterm considerations, but pension policy decisions can have very The PPI was born out of the long-term consequences and often require a long-term view in order for results to be measured and evaluated effectively.

> The Pensions Policy Institute was set up so that a permanent expert organisation would undertake rigorous from research independent, long-term perspective. This would help all policy involved those in achieve development

and of retirement

Since its inception in 2001, the Pensions Policy Institute¹ has:

- Published 98 research reports and papers and 99 Briefing Notes.
- Participated in 40 consultations, evidence sessions and responses.
- Presented numerous conferences, meetings and roundtables, both in the UK, and in Europe.

Additionally, the PPI's Pension Primer and Pension Facts help those who are not familiar with the UK pension system understand its changes, intricacies and nuances.

PENSIONS POLICY INSTITUTE Chart 1: Summary of main pensions policy interventions, consultations and changes between 2003 and 2016 DC charge cap implemented Pensions Act - State · Introduction of pension Further SPa increases IGCs established Pension reform. · Default retirement age credit Freedom and choice implemented increases to SPa · Proposal for pension tax abolished · Launch of Pension Wise simplification Pensions Act 2008 -· Review of pension tax relief automatic enrolment Introduction of PPF Implementation of and PADA Pension Commission 1st automatic enrolment report • New State Pension Budget 2009 - limiting Pension Commission implemented • OFT DC pension tax relief for those 2nd report market study earning £150,000 or National Pensions published Debate more Pension Commission Increases to women's SPa final report Age 75 annuitisation rule A-day (pension tax reviewed · Pensions Act 2014 - new simplification) Introduction of triple lock State Pension 2003 2004 2005 2008 2009 2012 2014 2016 2006 2007 2010 2011 2013 2015

PPI Briefing Notes clarify topical issues in pensions policy.



PPI Briefing Note Number 100

Page 2

Pensions policy reforms: 2003-2009

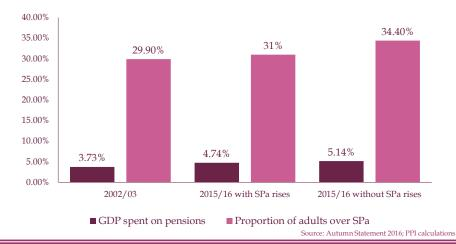
There have been a number of pension policy reforms since 2003 (Chart 1). These have largely been in response to rising pensioner numbers and the increasing cost of the State Pension. State Pension expenditure increased from 3.73% of GDP in 2002/03 to 4.74% in 2015/16² as the number of people above State Pension age (SPa) has increased from 29.9% of working age population in 2003 to 31% in 2016.3 If SPa had remained static between 2000 and 2016, this increase would have been 3.4% larger than the 31% in 2016 with 34.4% of the working age population above SPa being (Chart 2).

The reforms put in place between 2003 and 2009 were, for most of this period, delivered against a backdrop of strong economic growth and were designed to meet two core objectives:

- Encourage more savings by individuals and employers into both pensions and other vehicles and, in particular, stimulate saving among lower income groups;
- Make the State Pension system sustainable while improving the value of the basic State Pension.

Many post 2003 reforms arose from the recommendations of the Pension Commission, while others, such as the implementation of annual and lifetime allowances, and the introduction of the Pension Protection Fund (PPF) were to Chart 2: SPa increases have reduced the amount of GDP spent on pensions had no increases occurred

Percentage of GDP spent on pensions as a function of adults over SPa



2005 Pension Commission Recommendations include:

- The State should strongly encourage at least a minimum baseline of pension provision via automatic enrolment of individuals with a modest level of matching by employers.
- Use of National Insurance resources should be focused on ensuring that all people are kept out of poverty in retirement; making the system as non-means-tested as possible; and reducing present problems in the treatment of those with interrupted paid work records and caring responsibilities.

address perceived economic deficiencies or inequalities.

Pensions policy reforms: 2010-2016

This period of policy reforms took place at a time of uncertain economic outlook and can be summarised as falling into two distinct groupings:

 Those that continued or enhanced the policies supported or initiated by the previous government such as the rollout of automatic enrolment and the

- return to an earnings link for the State Pension.
- Those that reversed or conflicted with policies or principles laid down by the previous government, such as the reduction of tax allowances and the move away from viewing pensions as a vehicle for securing an income throughout retirement through the introduction of freedom and choice.
- The new State Pension was introduced for people reaching SPa on or after 6th April 2016. It



PPI Briefing Note Number 100

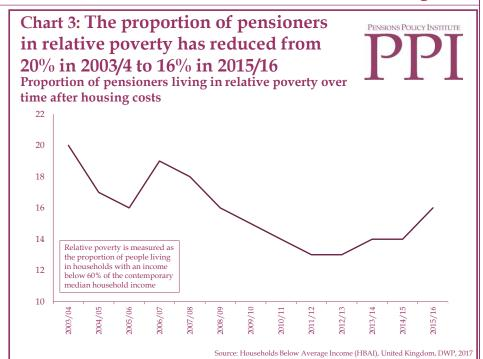
Page 3

replaced the basic State Pension and additional State Pension in order to make the State Pension more streamlined, easier to understand, and to provide a higher basic level of income to pensioners above the level of means-tested benefits.

Since 2003 pensioner incomes have risen and the proportion of pensioners in relative poverty has decreased

Between 2003 and 2016, average pensioner unit incomes after housing costs rose by 33% in real terms. This is largely due to increases in incomes from private pensions employment. and Increases in income from these sources is associated with younger pensioners as they reach State Pension age. Older pensioners are less likely to work or see private pension income increase in real terms. Income growth has not been spread evenly across all pensioners.4

As well as an increase in pensioner incomes, there has been a decrease in pensioner poverty. In 2003, a fifth of pensioners were in relative poverty with this proportion decreasing to a low of 13% in 2011/12 and 2012/13, increasing again to 16% by 2015/16 (Chart 3), a net decrease in poverty from 2003/04 of 4 percentage points. In 2015/16, 1.6 million pensioners were estimated to be living in relative poverty with 8% suffering material deprivation. Again, the increasing importance of earnings and private pension income suggests older



be at risk of being in poverty.⁵

Pensioners are also much more schemes by March 2015. likely (relative to the rest of the population) to receive income from Since 2003, there has been a disability benefits. These benefits marked change in the supply of individuals for the extra costs of a decline in the number and disability. While the income is proportion of open Defined Benefit taken into account in measuring (DB) schemes in the private sector, poverty, the extra costs are not, so from 43% of private sector schemes poverty estimates underestimate the proportion of future accruals in 2006, to just 13% pensioners with incomes (after in 2015.6 This occurred largely as disability costs) below poverty DB levels.

The introduction of automatic enrolment has workplace pension coverage and shifted the workplace pension landscape

Since the introduction of automatic enrolment in 2011, participation in workplace pensions has increased significantly (Chart 4).

pensioners may be more likely to Automatic enrolment has resulted in 59% of all employees becoming members of pension

> compensate workplace pensions. This includes may being open to new members and schemes became expensive for scheme sponsors and the more certain (for the employer) Defined Contribution (DC) model became more attractive. Along with automatic enrolment, this has resulted in a rapid increase of active savers in DC schemes and has overtaken the number of active DB savers. In 2016, there were around 12.3 million active



PPI Briefing Note Number 100

Page 4

members in DC schemes compared to 1.5 million active members in private sector DB schemes⁷, compared to 1.18 million active members of DC schemes and 8.63 million active members in DB schemes in 2004.8

The decline in DB schemes has been offset by the introduction of automatic enrolment and overall there has been a small increase in total employer pension contributions. However, average employer pension contributions have, for the short-term at least, fallen as large numbers of new savers attracting minimum levels of DC contributions bring down the average.

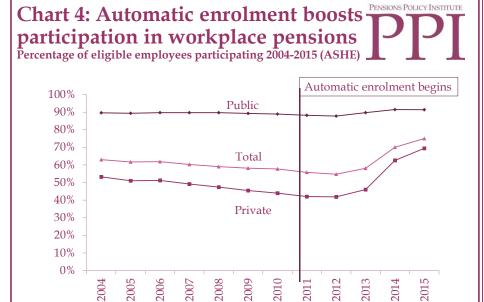
The cost of the State Pension is process is complete. In 2015, projected to continue to rise 47,000 large and medium sized The Government expects the cost employers had completed the of the State Pension to increase process of automatically enrolling from 5.5% of GDP in 2014/2015 to their employees with focus now around 7.3% of GDP in 2065/2066 having shifted to the 1.3 million (Chart 5).9

Current legislation states that SPa will continue to rise in line with life expectancy to help manage costs. However, the rate at which these increases occur remains uncertain as the Government is yet to respond to the recommendations of the Cridland Review of SPa.

For every year of SPa rises, yearly costs are reduced by 0.1% to 0.3% of GDP.

Automatic enrolment will continue to increase workplace pension coverage

Workplace pension coverage is expected to continue to increase



until 2018 when the staging process is complete. In 2015, 47,000 large and medium sized employers had completed the process of automatically enrolling their employees with focus now having shifted to the 1.3 million small and micro firms who have now begun the process of automatic enrolment. Opt out rates have been far lower than expected at 9%, although this is expected to increase as minimum contributions are increased over the coming years.¹⁰

Automatic enrolment still poses many future challenges with initial staging being only the first step in a long-term process of increasing minimum contributions and focussing on specific areas such as the selfemployed, all topics that will be

covered in the upcoming automatic enrolment review.

There is likely to be further change in 2017, with a number of reviews and initiatives for both state and private pensions under way

These include:

- State Pension age review: This has considered changes in life expectancy along with wider changes in society to work towards ensuring that the State Pension is affordable, fair, and enables individuals to have fuller working lives.¹¹
- Lifetime Individual Savings Account (LISA): A new taxadvantaged savings account, available to individuals aged under 40, which can be used to save for a house purchase, for retirement or both was introduced in April 2017.



PPI Briefing Note Number 100

Page 5

Chart 5: SPa rises decrease the costs of Pensions Policy Institute State Pension, but the overall costs are projected to continue rising

Cost of State Pension as a percentage of GDP under SPa rises based on 2014-based projections of life expectancy



- Automatic enrolment review: The scope looks at coverage, consumer engagement contributions.12 A report of the recommendations is due by the end of 2017.
- Charge review: cap considers whether the charge cap should be lowered from 0.75% and how transaction costs should be evaluated.¹³
- Potential changes to reporting transaction costs: This considers transaction cost disclosures that would place a duty on asset managers to • disclose such costs in aggregate to pension schemes that invest in their funds. In addition, this proposes that asset managers breakdown provide a transaction costs on request.14
- **Pensions** dashboard: would enable individuals to see all of their pension pots in one

- place, with a prototype being planned for 2017.
- Master trust regulation: The Pensions Bill stated it would give The Pensions Regulator new powers to regulate Master Trust schemes. This Bill also commits to cap early exit fees charged by trust-based schemes.
- DB pension green paper: This considers various aspects of the DB pension system and whether there are any modifications required.
- Conservative Party manifesto longer, the end of 2020. Subsequent to to the 2017 General Election and evidence the Conservative deal with the discussions with DUP, the triple lock has been improving policy development. guaranteed for the duration of this Parliament.

Social care green paper: Announced in the 2017 Spring Budget as being imminent.

The recent election seems to have deferred the timetables of some of the above policy development and implementation, and others may or may not progress. Other perennial areas of potential reform such as pensions tax relief could also be resurrected. What is clear is that there does not appear to be an end to change in the pensions policy landscape any time soon as existing policies to continue to bed down and new reforms developed.

Conclusion

It is clear that since the PPI was formed in 2001 that the reforms put in place have improved outcomes for the majority of pensioners, although the outcomes for future pensioners remain less certain. As ever, the trade-off between affordability and adequacy of retirement income remains, as well as questions concerning the role of defaults, nudges, incentives, engagement and product design in private pensions.

The PPI will continue to research Replacing the triple lock with a all of these topics and more double lock: This was in the (including the role of working and investment and would be implemented at governance issues), and continue contribute an base aim



PPI Briefing Note Number 100

Page 6

- ¹ All PPI publications, Briefing Notes, ⁶ The Pensions Regulator and Pension ¹¹https://www.ageingresponses and presentations are Protection fund (2015) available on our website.
- ² Autumn Statement 2016; ONS; PPI Survey (2014) calculations
- ³ PPI Pension Facts
- incomes grown in this period of supplementary tables 1.1 and 1.5 austerity
- (HBAI), United Kingdom, DWP (2017) pensions

- Occupational Pension Schemes content/uploads/2016/08/02-08-
- 8 Occupational Pension Schemes Survey (2004)
- ⁴ PPI BN88 Have pensioner's ⁹OBR Fiscal Sustainability Report 2017 ¹³https://www.fca.org.uk/news/pres
- ¹⁰ DWP (2015) Millions more to be ⁵ Household Below Average Income automatically enrolled into workplace

better.org.uk/wp-2016-Briefing-on-the-Independent-Review-of-State-Pension-Age.pdf ¹² DWP (2016)

s-releases/fca-publishes-proposalstransactions-cost-disclosure

¹⁴https://www.fca.org.uk/news/pres s-releases/fca-publishes-proposalstransactions-cost-disclosure

PENSIONS POLICY INSTITUTE

If you would be interested in becoming more involved please contact:

Danielle Baker Head of Membership & External Engagement Pensions Policy Institute

danielle@pensionspolicyinstitute.org.uk www.pensionspolicyinstitute.org.uk

The Pensions Policy Institute (PPI) is an educational charity set up to promote, on a non-political basis, the study of pensions and other retirement provision. The PPI has established a strong reputation within the pension industry, Government circles and the media for its independent, evidence-based analysis and comment in the field of pensions and retirement policy. Its research findings are used extensively by Government decision-makers and advisors, other political parties, pension and savings providers, employers and trade unions, academics, commentators and the wider public.

Are you committee to your company's CSR?

Our role in insuring that policy is developed with independent, unbiased evidence in order to aid better retirement outcomes for all is vital, and without the support of our members we would not be able to continue to produce unbiased factual information within our research papers.

Our research and Briefing Notes are used extensively within the media, Government and the industry and provide vital facts to form policy debate. Our research agenda for the remainder of 2017 will look at a number of key issues affecting the industry including, the triple lock, DC Glidepaths, DC Pooling, and future-proofing pension schemes. This is your opportunity to become actively involved.

If you would like to support the PPI and become more involved in the pensions debate, by directly feeding into our research agenda and attending our events please contact Danielle Baker, Head of Membership and External Engagement for further information on our 4 categories of membership. Danielle@pensionspolicyinstitute.org.uk

For more information on this topic, please contact

Sarah Luheshi, Deputy Director 020 7848 3751 sarah@pensionspolicyinstitute.org.uk www.pensionspolicyinstitute.org.uk